Features

- Standard sizes to fit 10" through 24" square openings. Custom sizes available upon request.
- For use on any flat sheet metal housing such as storage bins or conveyor enclosures
- Standard 304 stainless steel construction, non-insulated. Other materials are available upon request
- Poured silicone gasket with knife edge seal for a durable positive seal
- Angled lower edge so that material is contained eliminating spillage when accessing vessel
- Heavy-Duty Over Center latch insures seal

Industries:

Textiles, paper, tobacco, wood, plastics, agricultural & rubber dust applications.

Available Services:

- System Integration
- Industrial Ventilation
- Material Handling
- Power & Controls
- Manufacturing

Product Description:

ATMOS360 Quick Opening Access Doors are designed to be mounted on any flat vessel and can be bolted or welded in place at installation. These doors provide quick opening tool free access with a tight positive gasket seal.

Standard doors are offered in 10" through 24" square openings with custom sizes available upon request. Standard doors are fabricated of 304 stainless steel with a poured silicone gasket. The lower edge of the door is angled to eliminate spillage when accessing the vessel.





QUICK OPEN ACCESS DOOR

> 64 CIRCLE FREEWAY DR CINCINNATI, OH 45246

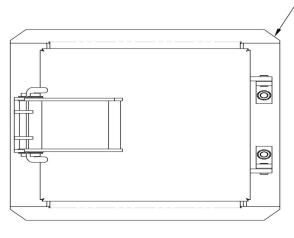
> > www.atmos360.com

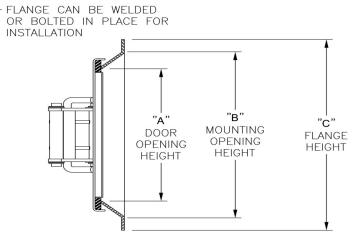
Phone: 513-330-5442

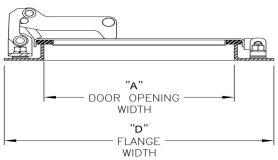
E-mail: info@atmos360.com

Quick Access Open Door Models

MODEL	"A" DOOR OPEN- ING (SQUARE)	"B" MOUNTING OPEN- ING HEIGHT	"C" FLANGE HEIGHT	"D" FLANGE HEIGHT
690025	10"	12-7/8"	15-3/8"	15"
690032	12"	14-7/8"	17-3/8"	17"
690059	14"	16-7/8"	19-3/8"	19"
690067	16"	18-7/8"	21-3/8"	21"
690038	18"	20-7/8"	23-3/8"	23"
690075	20"	22-7/8"	25-3/8"	25"
690083	22"	24-7/8"	27-3/8"	27"
690091	24"	26-7/8"	29-7/8"	29"







ATMOS360, Inc 64 Circle Freeway Dr Cincinnati, OH 45246 Phone: (513) 330-5442